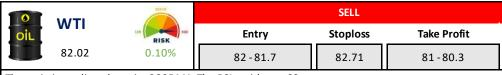
PMEX UPDATE





The scrip is trading above its 200DMA. The RSI resides at 63.

6	RRENT	MEDION		SELL	
oiL	DKENI	RISK	Entry	Stoploss	Take Profit
	85.36	0.02%	85 - 84.9	85.71	84 - 83.5
The scrin	is trading aho	we its 200DMA	The RSI resides at 61.8		

GOLD Entry Stoploss Take Profit 1,968.65 -0.07% 1972 - 1970 1,980.2 1960 - 1955	1900年	COLD			SELL	
1,968.65 -0.07% 1972 - 1970 1,980.2 1960 - 1955	1 D s 959.9	GOLD	RISK	Entry	Stoploss	Take Profit
	****	1,968.65	-0.07%	1972 - 1970	1,980.2	1960 - 1955

The scrip is trading below its 50DMA. The RSI resides at 51.

1	GAS	01310.0		SELL	
	GAS	RISK	Entry	Stoploss	Take Profit
	2.71	-0.80%	2.715 - 2.71	2.76	2.675 - 2.619

The scrip's 50DMA support resides at 2.557. while RSI stands at 55.

PLATINUM Entry Stoploss Take Profit 925.2 -0.12% 928-925 934.61 919.23-914.31	DREDIT	DLATIN			SELL	
925.2 -0.12% 928 - 925 934.61 919.23 - 914.31	PLATINUM	PLATIN	150	Entry	Stoploss	Take Profit
	090000	925.2	-0.12%	928 - 925	934.61	919.23 - 914.31

The scrip is trading below its 50DMA. The RSI resides at 38.

	CILVED	913118		SELL	
egs FINE	SILVER	RISK	Entry	Stoploss	Take Profit
SERVICE	23.23	-0.02%	23.3 - 23.25	23.51	23.048 - 22.965

The scrip's 50MA resistance resides at 23.83. while RSI stands at 39.

Entry Stoploss Take Profit		COPPER	MINION		SELL	
3.93	E I	COPPER	RISK	Entry	Stoploss	Take Profit
3.83 - 3.82 3.86 3.8 - 3.79		3.83	-0.31%	3.83 - 3.82	3.86	3.8 - 3.79

Copper Futures crossed its 200DMA. The RSI stands at 60.

)	COTTON	MIRIO		BUY	
	COTTON	RISK	Entry	Stoploss	Take Profit
\$	85.31	-0.15%	83.9 - 84	83.54	85.52 - 85.9

The scrip has 50DMA support at 82.97. The RSI stands at 57.

The index has 50 DMA support at 4414. RSI stands near 54.

DOW	0.000		SELL	
DOW	RISK	Entry	Stoploss	Take Profit
35,501	-0.15%	35500 - 35480	35,645	35250 - 35200

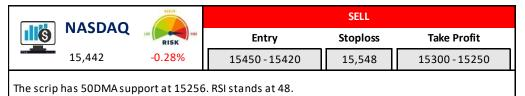
The scrip has 50DMA support at 34320. RSI stands at 62.

1.25	S&P 500	MITTER		SELL	
	3&P 300	RISK	Entry	Stoploss	Take Profit
	4,530	-0.18%	4435 - 4430	4,457	4400 - 4390

^{*} The risk meter is the graphical representation of the probability of the success of the trading signal.

PMEX UPDATE






USD-JPY	
USD-JPY Entry Stoploss	Take Profit
143.31 0.58% 142.5 - 142.6 142.02	143.5 - 144

The scrip is trading above its 50DMA. RSI stands near 58.

EUR-USD SELL									
EUR-USD Entry Stoploss Take Profit									
1.0989 -0.11% 1.101 -1.1 1.1039 1.096 -1.095									
The scrip has 50DMA support at 1.0946. RSI stands at 49.									



The scrip has 50DMA support at 1.2750. RSI stands at 47.

Major Headlines

Oil prices steady as China import decline offsets supply concerns Dow futures steady, Chegg surges 23.9% after earnings

a sharp monthly drop in imports in July, which reinforced demand fears, though that was offset by supply concerns from Saudi Arabian and Russian output cuts. Oil imports to China, the world's largest oil importer and second-largest consumer, in July were 43.69 million metric tons, or 10.29 see more...

Gold under pressure as dollar, yields rise on Fed uncertainty

Gold prices edged lower on Tuesday, extending losses from the prior session as uncertainty over the Federal Reserve's next move and anticipation of a stronger inflation reading this week The USD/JPY pair extends its upside and reclaims the 143.00 buoyed the dollar and Treasury yields. Positioning in the dollar and the bond market increased over the past week, see more...

Oil prices were little changed on Tuesday after China reported U.S. stock futures were trading in a tight range during 24-hour view: Yesterday, we held the view that EUR could "test Monday's evening deals, following a positive session among 1.1045 before the risk of a more sustained pullback increases." week. By 18:50 ET (22:50 GMT), Dow Jones futures, S&P 500 range of 0.1%. see more...

USD/JPY Price Analysis: Extends its upside near 143.30 amid USD demand

barrier heading into the early European session on Tuesday. The major currently trades around 143.30, gaining 0.54% on the day. The hawkish comment from Federal Reserve see more...

EUR/USD still faces further consolidation near term – UOB

major benchmark averages as investors parsed corporate. Instead of testing 1.1045, EUR traded in a relatively quiet earnings results ahead of key inflation data due later in the manner between 1.0864 and 1.1017 before ending the day little changed at 1.1002 (-0.07%). The current price futures, and Nasdaq 100 futures were each trading within a movements appear to be part of a consolidation. Today, EUR is likely to trade in a range between 1.0960 and 1.1035 see more...

GBP/USD: A drop to 1.2580 runs out of steam – UOB

24-hour view: GBP traded between 1.2714 and 1.2789 yesterday, narrower than our expected range of 1.2700/1.2800. The underlying tone has improved somewhat, and GBP is likely to edge higher. In view of the mild upward pressure, any advance is unlikely to threaten the major see more.

^{*} The risk meter is the graphical representation of the probability of the success of the trading signal.

ECONOMIC CALENDAR

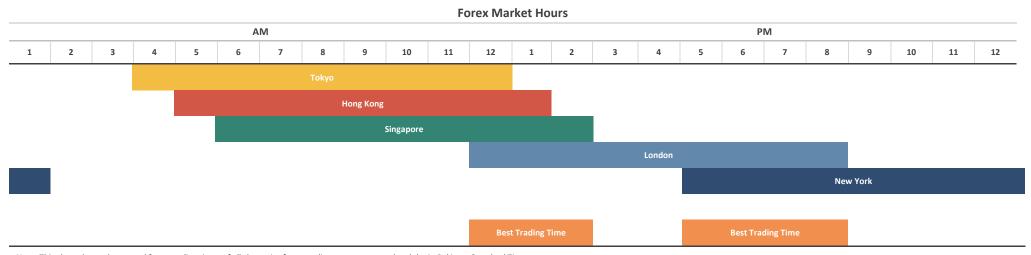


Event	Dates	Time	Currency	Importance	Actual	Forecast	Previous
EIA Short-Term Energy Outlook	08-Aug-23	9:00 PM	USD	High Volatility			_
Crude Oil Inventories	09-Aug-23	7:30 PM	USD	High Volatility		-4.635M	-17.049M
Core CPI (MoM) (Jul)	10-Aug-23	5:30 PM	USD	High Volatility		0.20%	0.20%
CPI (MoM) (Jul)	10-Aug-23	5:30 PM	USD	High Volatility		0.20%	0.20%
CPI (YoY) (Jul)	10-Aug-23	5:30 PM	USD	High Volatility		3.30%	3.00%
Initial Jobless Claims	10-Aug-23	5:30 PM	USD	High Volatility		230K	227K
GDP (MoM) (Jun)	11-Aug-23	11:00 AM	GBP	High Volatility		0.20%	-0.10%
GDP (QoQ) (Q2)	11-Aug-23	11:00 AM	GBP	High Volatility		0.00%	0.10%
GDP (YoY) (Q2)	11-Aug-23	11:00 AM	GBP	High Volatility		0.20%	0.20%
PPI (MoM) (Jul)	11-Aug-23	5:30 PM	USD	High Volatility		0.20%	0.10%

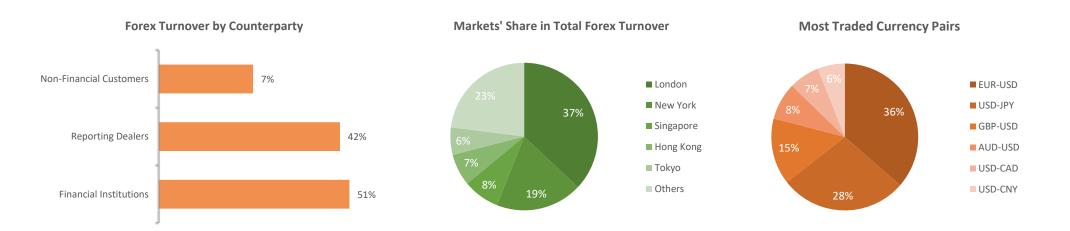
Source: Investing.com

FOREX MARKETS' STATISTICS





Note: This chart shows the normal forex trading times of all the major forex trading centers across the globe in Pakistan Standard Time.



Sources: ACPL Research, Forexmarkethours, Dailyfx, Ig

DISCLAIMER

This report has been prepared by Abbasi and Company (Private) Limited and is provided for information purposes only. Abbasi and Company (Private) Limited (ACPL) is engaged in brokerage business of commodities futures in Pakistan and to provide the trading/ execution facility on Pakistan Mercantile Exchange (PMEX). There is risk of loss in trading in derivatives (futures). The author, directors and other employees of Abbasi and Company (Private) Limited and its affiliates cannot be held responsible for any loss in trading. Futures; futures on margin carries a high level of risk and may not be suitable for all investors. The high degree of leverage can work against the investor/ traders. Before deciding to invest in Commodity derivatives, you should carefully consider your investment objectives, level of experience, and risk appetite. The possibility exists that you could sustain a loss of some or all of your initial investment and therefore you should not invest money that you cannot afford to lose. You should be aware of all the risks associated with futures trading in commodities and other financial products. We take no responsibility for any loss made in investment on any instruments through us. In any event Abbasi and Company (Private) Limited, its affiliates, agents will not be liable to anyone for any loss made or action taken for investment/ trading. Abbasi and Company (Private) Limited, its affiliates, directors and employees cannot be held responsible for any loss in trading due to any problem in connectivity; failure of system; technical problem in the software or any other reason whatever.

All the reports/ recommendations/ trading calls/ opinions are advisory in nature and contains the opinions of the author, which are not to be construed as investment advices. The author, directors and other employees of Abbasi and Company (Private) Limited and its affiliates cannot be held responsible for the accuracy of the information presented herein or for the results of the positions taken based on the opinion

Derivatives trading involve substantial risk. The valuation of the underlying may fluctuate, and as a result, clients may lose their entire original investment. In no event should the content of this research report be construed as an express or an implied promise, guarantee or implication by, or from, Abbasi and Company (Private) Limited that you will profit or that losses can, or will be, limited in any manner whatsoever. Past results are no indication of future performance. The information provided in this report is intended solely for informative purposes and is obtained from sources believed to be reliable. Information is in no way guaranteed. No guarantee of any kind is implied or possible where projections of future conditions are attempted. Investments in securities market are subject to market risks, read all the related documents carefully before investing.

All rights reserved by Abbasi and Company (Private) Limited. This report or any portion hereof may not be reproduced, distributed, or published by any person for any purpose whatsoever. Nor can it be sent to a third party without prior consent of Abbasi and Company (Private) Limited. Action could be taken for unauthorized reproduction, distribution, or publication.

The research analyst, primarily involved in the preparation of this report, certifies that (1) the views expressed in this report accurately reflect his/her personal views about the subject commodity/index /currency pair and (2) no part of his/her compensation was, is or will be directly or indirectly related to the specific recommendations or views expressed in this report.

DISCLOSURE

Following exchange rates are used to convert investment and profit values:

- USD/PKR: 287.5
- JPY/PKR: 2.02

To arrive at our Target Price, Abbasi & Company (Private) Limited uses following methods:

- Technical Analysis
- Fundamental Analysis

Furthermore, profit and returns are inclusive of all expenses including PMEX Fee, ACPL Fee & Sales Tax

RESEARCH DISSEMINATION POLICY

Abbasi & Company (Private) Limited endeavors to make all reasonable efforts to disseminate research to all eligible clients in a timely manner through either physical or electronic distribution such as email, fax mail etc. Nevertheless, all clients may not receive the material at the same time.

PREPARED BY

Muhammad Umair Phone: (+92) 42 38302028 Ext: 117 Email: umairjaved@abbasiandcompany.com RESEARCH DEPARTMENT

6 - Shadman, Lahore Phone: (+92) 42 38302028; Ext: 116, 117 Email: research@abbasiandcompany.com web: www.abbasiandcompany.com

HEAD OFFICE

6 - Shadman, Lahore Phone: (+92) 42 38302028 Email: support@abbasiandcompany.com web: www.abbasiandcompany.com